

# JUPITER GSP7F54M [390-410W]

Single Glass 10BB Half-cut Mono Perc - Full Black

#### IEC 61215 / IEC 61730 / UL 61730

**IS09001: 2015:** Quality Management System

IS014001:2015: Environment Management System

**ISO45001:2018:** Occupational Health And Safety Management System















# **KEY FEATURES**



## 10BB Half-cut Cell Technology

New circuit design, lower internal current, lower Rs loss dopped wafer



### Significantly Lower The Risk Of Hot Spot

Special circuit design with much lower hot spot temperature



#### **Full Black Design**

More beautiful appearance, greatly improve the decorative effect



#### **PID Resistance**

Excellent Anti-PID performance guarantee via optimized mass-production process and materials control



#### **Enhanced Mechanical Load**

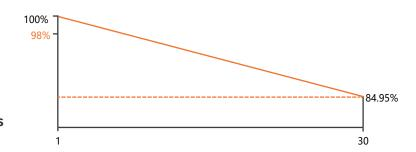
Certified to withstand: wind load (2400 Pascal) and snowload (5400 Pascal)

# **Guaranteed Power Performance**

**25** Years Product Warranty

**30** Years Linear Power Warranty

**0.45%** Annual Degradation Over 30 Years



As different markets have different certification requirements, please consult our G-Star sales group to obtain the corresponding certification for the local market. If any special requirements are needed for the specific installing environment, pleae feel free to contact G-star technical support department anytime.

info@gstar-solar.com \*Version No.: GS-20230701

# GSP7F54M

# 390-410W

Single Glass 10BB Half-cut Mono Perc - Full Black

# Weight

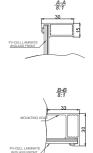
21.5kg

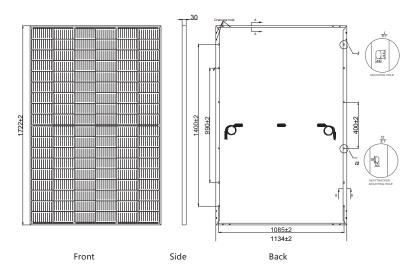
#### **Dimensions**

1722\*1134\*30mm

# **Packaging**

36pcs/pallet,936pcs/ 40'HQ Container 828pcs/ 40'HQ Container(USA)

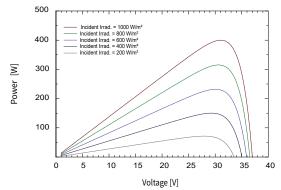




OPERATING CONDITIONS		MECHANICAL CH	MECHANICAL CHARACTERISTICS				
Operating Temperature	-40°C~+85°C	Cell Type	Monocrystalline 182*91 mm				
Maximum System Voltage	1500V/DC(IEC)	No. Of Cells	108 pcs in series (6x18)				
Maximum Series Fuse Rating	25A	Front Glass	3.2mm Coated Tempered Glass				
Power Tolerance	0~+3%	Backsheet	Color: Black				
Safety Protection Class	Class II	Frame	Black Frame				
Temperature Coefficients Of Pmax	-0.35%/°C	Junction Box	IP68,3 Bypass Diodes				
Temperature Coefficients Of Voc	-0.26%/°C	Output Cables	300mm in legth or Customized Length				
Temperature Coefficients Of Isc	+0.048%/°C	Connectors	MC4/MC4-EVO2				
Nominal Module Operating Temperature (NMOT)	43±2°C	Mechanical Load	5400Pa(Front)/2400Pa(Back)				

ELECTRICAL PARAMETERS AT STC & NMOT												
Testing Condition	GSP7G54	GSP7G54M-390BB		GSP7G54M-395BB		GSP7G54M-400BB		GSP7G54M-405BB		GSP7G54M-410BB		
	STC	NMOT	STC	NMOT	STC	NMOT	STC	NMOT	STC	NMOT		
Maximum Power(Pmax)	390Wp	291Wp	395Wp	294Wp	400Wp	298Wp	405Wp	302Wp	410Wp	306Wp		
Maximum Power Voltage (Vmpp)	30.65V	28.60V	30.85V	28.80V	31.05V	29.00V	31.24V	29.20V	31.43V	29.30V		
Maximum Power Current (Impp)	12.73A	10.18A	12.81A	10.23A	12.89A	10.30A	12.97A	10.36A	13.05A	10.42A		
Open-Circuit Voltage (Voc )	36.50V	34.40V	36.75V	34.60V	37.00V	34.80V	37.25V	35.10V	37.50V	35.30V		
Short-Circuit Current (lsc)	13.61A	10.97A	13.69A	11.04A	13.78A	11.11A	13.86A	11.17A	13.94A	11.24A		
Module Efficiency STC (%)	19.9	19.97%		20.23%		20.48%		20.74%		21.00%		

### **IV-CURVE**



16 Incident Irrad. = 1000 W/m<sup>2</sup> 12 Incident Irrad. = 800 W/m<sup>2</sup> Current [A] 10 Incident Irrad. = 600 W/m² 8 6 Incident Irrad. = 400 W/m<sup>2</sup> Incident Irrad. = 200 W/m² 0 5 10 15 20 25 30 35 40 Voltage [V]



E-mail:info@gstar-solar.com Website: www.gstarsolar.com



\*STC: Irradiance 1000W/m² NMOT:lrradiance 800W/m²



Cell Temperature 25°C Ambient Temperature 20°C



AM=1.5 AM=1.5

